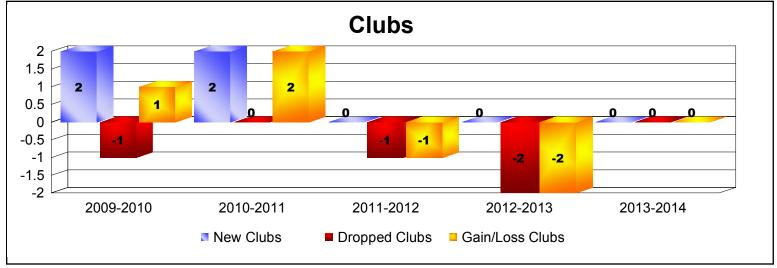
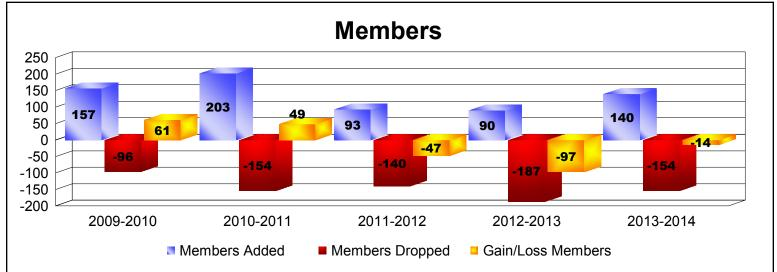
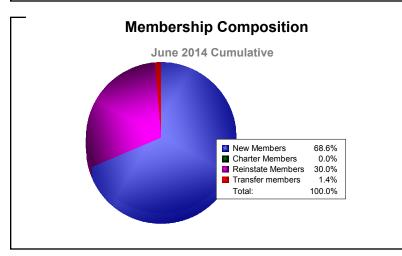
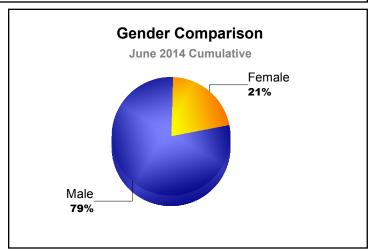
District 42 As of June 2014 Cumulative

Year	New Clubs	Dropped Clubs	Gain/ Loss Clubs	New Members	Charter Members	Reinstate Members	Transfer Members	Total Member Added	Total Members Dropped	Gain/ Loss Members
2009-2010	2	-1	1	85	58	13	1	157	-96	61
2010-2011	2	0	2	126	74	3	0	203	-154	49
2011-2012	0	-1	-1	85	3	2	3	93	-140	-47
2012-2013	0	-2	-2	78	0	11	1	90	-187	-97
2013-2014	0	0	0	96	0	42	2	140	-154	-14
Average	1	-1	0	94	27	14	1	137	-146	-10









MBR0065 Page 1 of 1 9/2/2014 12:32:27PM